2017-2018 Annual Report

Diller-Odell Public Schools



Striving for Successful 21st Century Learners

PURPOSE OF THIS REPORT -

The 2017-2018 Annual Report is submitted to the patrons of Diller-Odell Public Schools in accordance with the accreditation rules set forth by the Nebraska Department of Education. The annual report provides patrons with information regarding our school demographics, student achievement, and financial information. This report highlights some of the challenges and accomplishments in our district.

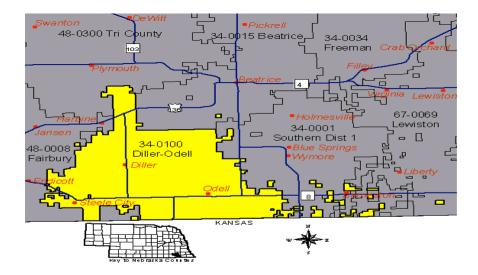
NEBRASKA EDUCATION PROFILE

More information about Diller-Odell Public Schools 2017-2018 academic year can be found on the Nebraska Education Profile at <u>http://nep.education.ne.gov</u>.

- 1) Go to the **Data, Policy and Research** option on the drop down menu to the right, then click on **Nebraska Education Profile**.
- 2) Select Data Year 2017-2018 and click on Select a School or District.
- 3) Scroll down to Diller-Odell Public Schools in the District Name box.
- 4) Click on DILLER-ODELL PUBLIC SCHOOLS.
- 5) Informational choices are on the top and right tabs of the page.

- DESCRIPTION OF THE DISTRICT -

Diller-Odell Public Schools is a consolidated district organized on April 2, 2000. The Diller and Odell communities are twelve miles apart and the district covers approximately 170 square miles in southern Gage and Jefferson Counties. Community members are dedicated to a quality education for their children. Twice patrons approved a levy override. Nearly 75% of receipts come from local taxes, and nearly 70% of the budget is appropriated for instructional use.



DILLER-ODELL PUBLIC SCHOOLS

- DISTRICT MISSION STATEMENT -

Striving for Successful 21st Century Learners

BOARD OF EDUCATION

Chad Lottman Jill Scheele Dean Engelman Paul Kostal Gary Stohs Toni Landenberger

SCHOOL IMPROVEMENT GOALS

- All students will improve proficiency in reading comprehension.
- All students will improve their writing skills by implementing writing across the curriculum.

BELIEF STATEMENTS

- Students will show responsibility, self-control, and good citizenship, while recognizing and respecting diversity among people and ideas.
- Students will become lifelong learners, positive contributors to society, and problem solvers in an ever-changing world.
- Students will believe in their abilities, recognize their accomplishments, learn from their experiences, and continue to set new goals.
- Students will effectively exhibit cooperation and competitiveness in group settings.

CERTIFIED STAFF

Faculty	Education	Years	
Members	Level	Experience	Position
Mike Meyerle	Ed.S.	28	Superintendent
Matt Mezger	M.A.	13	PK-12 Principal
Rita Becker	M.A.	15	Guidance Counselor
Abigail Kostal	B.A.	3	Sixth Grade Teacher
Amy Coufal	M.A.	18	7-8 English Teacher/Technology
Beth Roelfs	M.A.	22	K-6 Special Education Teacher
Delaney Roberts	B.A.	2	Preschool/Special Education Teacher
Catherine Klecan	B.A.	28	K-12 Art Teacher
Chris Schluter	B.A.	7	Health/P.E. Teacher
Corinna Vrbka	B.A.	7	Social Studies Teacher
Eric McMurray	B.A.	28	7-12 Mathematics Teacher
Helen Swanson	B.A.	19	Fourth Grade Teacher
Jan Liscom	M.A.	24	K-6 Music Teacher/Reading Specialist
Jacki Smith	B.A.	18	7-12 Special Education Teacher
Janel Hynek	B.A.	22	Second Grade Teacher
John Denner	B.A.	24	Title Teacher
Janelle Gegg	M.A.	17	9-12 Spanish Teacher/12 English Teacher
Jeanne Skidmore	B.A.	29	First Grade Teacher
John Mohr	B.A.	21	7-12 Social Studies Teacher
Justin Larsen	B.A.	12	Fifth Grade Teacher
Kent Ropers	M.A.	32	7-12 Science Teacher/Athletic Director
Lisa Bohling	B.A.	33	7-12 Business Teacher
Marilyn Hein	M.A.	18	7-12 Mathematics Teacher
Pamela O'Neil	B.A.	5	9-12 English Teacher
Patty Heble	B.A.	21	Kindergarten Teacher
Katie Husman	B.A.	2	Agriculture Education Teacher
Stacy Hennerberg	B.A.	26	Third Grade Teacher
Susan Meyer	B.A.	40	Media Specialist
Terry Arnold	M.A.	24	7-12 Science Teacher
Tiffany Schoenrock	B.A.	13	5-12 Band/Vocal Teacher

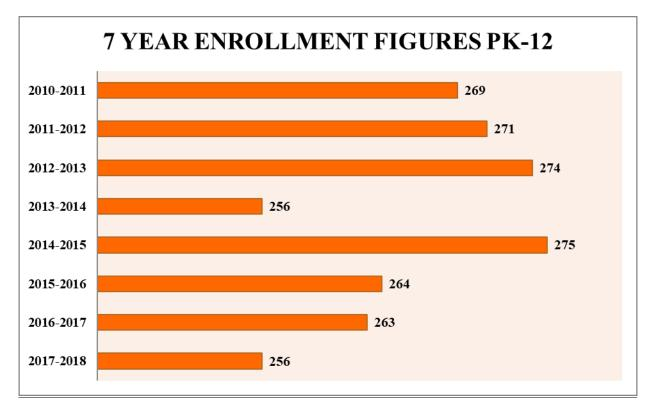
Abbreviation	Degree		
B.A.	Bachelor's Degree		
M.A.	Master's Degree		
Ed.S.	Education Specialist		
Ed.D.	Doctor of Education		

CLASSIFIED	STAFF
-------------------	--------------

Faculty Members	Position		
Andrea Humphreys	Clerical Staff		
Bill Behrends	Bus Driver		
Carol Clark	Bus Driver		
Carolyn Vitosh	Cook		
Cindy Stohs	Paraprofessional		
Dallas Stohs	Custodian		
Dawn Ebeling	Clerical Staff		
Dori Ropers	Paraprofessional		
George Rempel	Bus Driver		
Hannah Oberembt	Paraprofessional		
Jennifer Wendland	Cook		
Joyce Kostal	Custodian		
Judith Krause	Paraprofessional		
Keith Craig	Custodian		
Kristie Sutton	Paraprofessional		
Marcia Duerksen	Paraprofessional		
Marlene Wolken	Bus Driver		
Marlys Koch	School Nurse		
Phyllis Leseberg	Cook		
Renee Hroch	Clerical Staff		
Rick Wallinger	Bus Driver		
Ronda Duis	Cook		
Susan Lawton	Paraprofessional		
Mark Liscom	Bus Driver		

Compiled on the last Friday in September (2017)						
Grade	Female	Male	Total			
РК	5	7	12			
K	7	9	16			
1	11	10	21			
2	6	11	17			
3	7	11	18			
4	11	8	19			
5	9	10	19			
6	9	13	22			
Elementary School	65	79	144			
7	7	8	15			
8	10	10	20			
9	6	7	13			
10	13	5	18			
11	13	13	26			
12	7	13	20			
Jr./Sr. High School	56	56	112			
District	121	135	256			

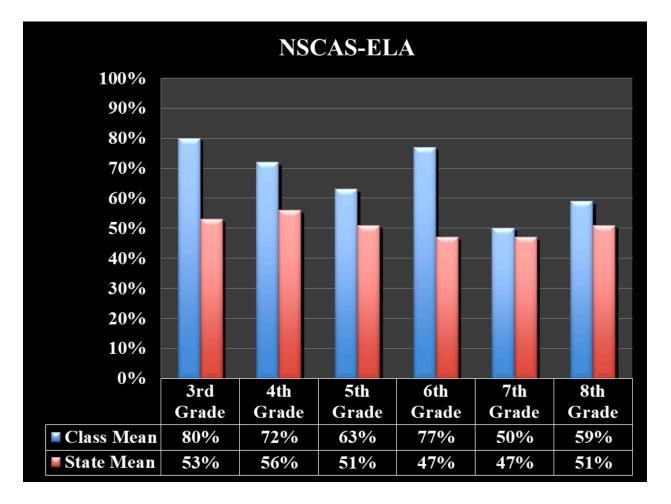
ENROLLMENT FIGURES



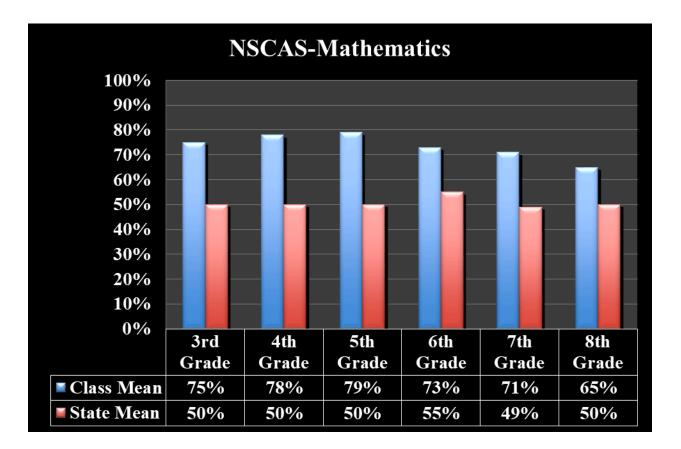
NEBRASKA STUDENT-CENTERED ASSESSMENT SYSTEM (NSCAS)

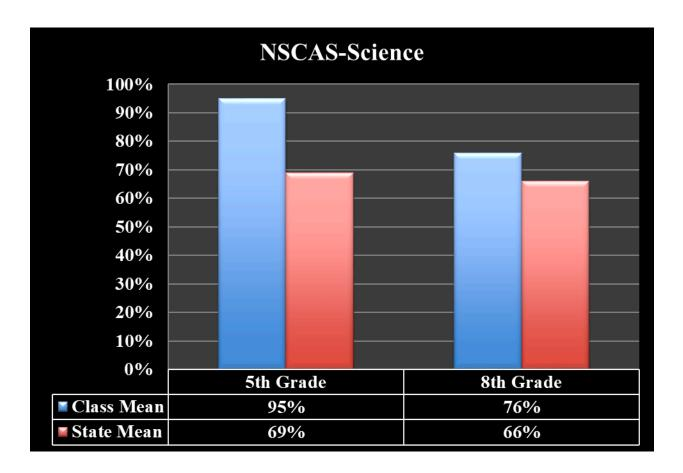
The Nebraska Student-Centered Assessment System (NSCAS) is the new statewide assessment system, which follows Nebraska's initiatives to prepare students for success in postsecondary education, career and civic life. NSCAS General assessments are given in English Language Arts (ELA) and Mathematics annually in grades 3-8 and in Science annually in grades 5 and 8. Beginning in 2017, the new accountability measure adopted by the Nebraska Department of Education for all third year cohort students was the ACT. All third year cohort students (typically juniors) at Diller-Odell began taking the ACT in 2017.

NEBRASKA STUDENT-CENTERED ASSESSMENT SYSTEM (NSCAS)



Percent Proficient by Grade/Subject Area (Class Mean) 2017-2018 Academic Year





NSCAS AMERICAN COLLEGE TESTING (ACT)

Longitudinal ACT Data									
		2011	2012	2013	2014*	2015	2016*	2017	2018
English	District	24.4	23.5	23.2	24.9	19.5	26.0	18.8	21.6
	State	21.8	21.8	21.1	21.3	21.1	20.9	18.4	18.4
Mathematics	District	25.6	23.0	24.2	24.4	21.7	25.4	21.6	20.5
	State	21.7	21.7	21.1	21.1	21.0	20.8	19.4	19.5
Reading	District	23.6	22.1	20.7	23.1	20.8	25.5	18.6	22.0
_	State	22.3	22.3	21.8	22.0	21.9	21.8	19.5	19.3
Science	District	24.6	22.2	22.8	22.7	22.2	26.0	20.7	22.2
	State	22.0	21.9	21.5	21.7	21.6	21.5	19.5	19.7
Composite	District	24.8	22.8	22.9	23.7	21.2	25.9	20.0	21.8
	State	22.1	22.0	21.5	21.7	21.5	21.4	19.3	19.4

* indicates fewer than 10 students were reported in a group.

- 2017-2018 BUDGET INFORMATION -

Diller-Odell Public Schools continues to have one of the lowest mill levies in the state of Nebraska, while operating a fiscally responsible budget with next to no state aid. The Diller-Odell Public Schools budget for the 2017-2018 school year was \$4,120,087. The 2017-2018 budget saw a decrease of \$7,833 from the 2016-2017 budget of \$4,127,920. The 2017 valuation of \$644,094,313 decreased \$15,275,599 (2.3%) over the 2016 valuation of \$659,369,912.

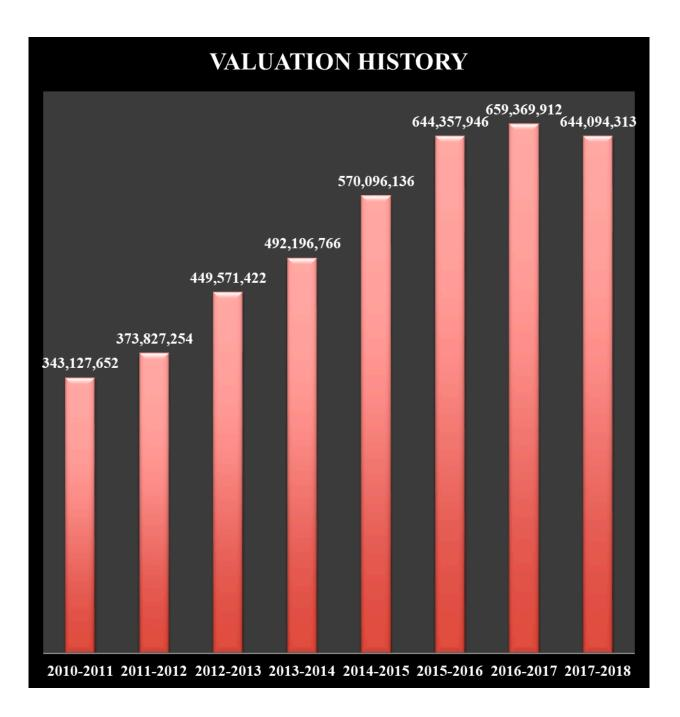
	2010-2011	2011-	2012-	2013-	2014-	2015-	2016-	2017-
		2012	2013	2014	2015	2016	2017	2018
General	.7863	.7835	.6875	.6856	.6149	.5707	.5662	.5785
Special	.0022	.0020	.0674	.0640	.0797	.0705	.0597	.0611
Building								
Total	.7885	.7856	.7549	.7496	.6946	.6412	.6259	.6396

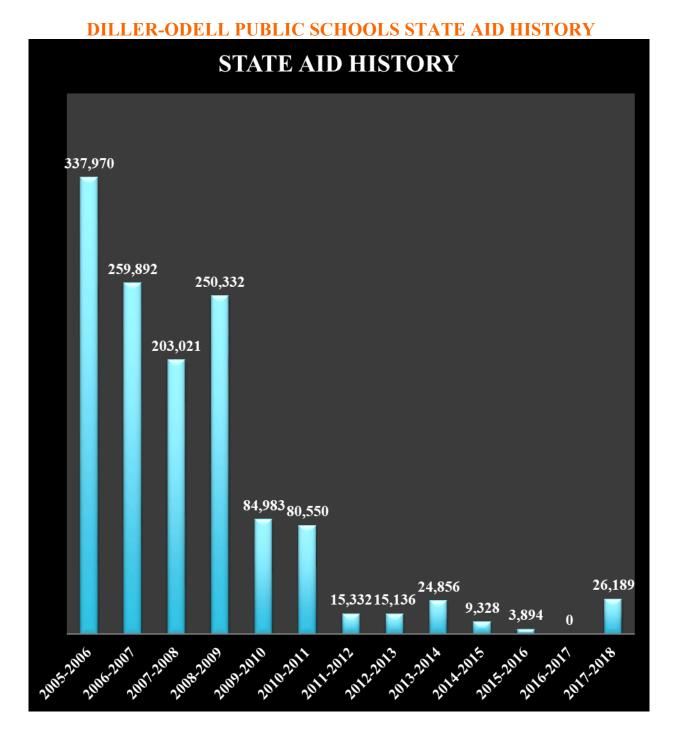
LEVY COMPARISON INFORMATION



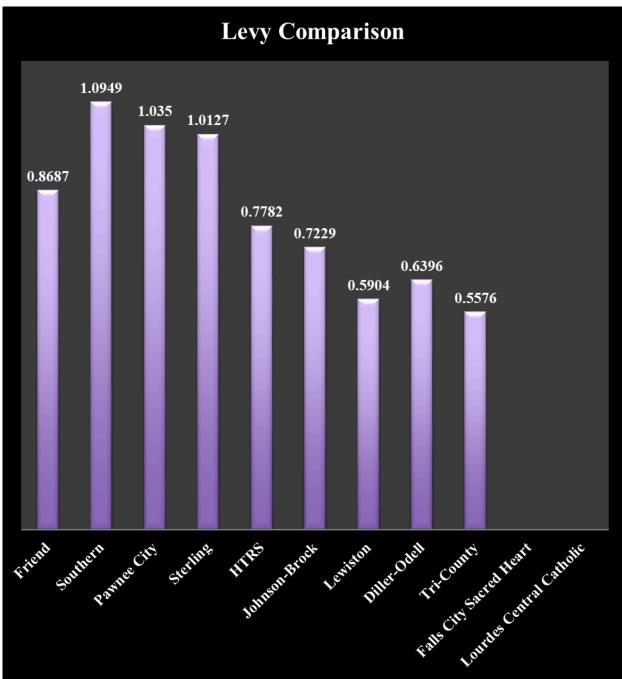
2017 VALUATIONS

County	2017
Gage County	\$351,814,434
Jefferson County	\$291,608,174
Pawnee County	\$671,705
Total	\$644,094,313





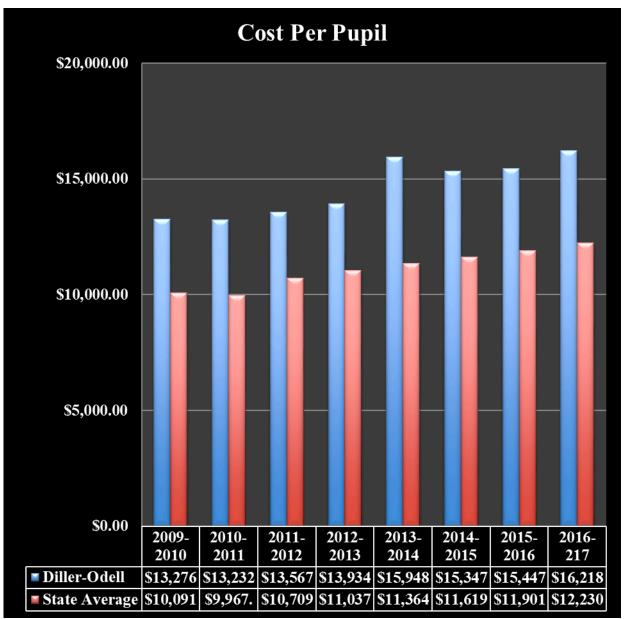
PIONEER CONFERENCE LEVY COMPARISON



***Please Note:** Falls City Sacred Heart and Lourdes Central Catholic are parochial schools (Parochial schools require students/families to pay tuition to receive a formal education).

Friend	Southern	PC	Sterling	HTRS					
\$476,249,844	\$399,093,247	\$335,774,239	\$305,126,717	\$849,397,201					
JB	Lewiston	DO	ТС						
\$446,248,284	\$451,344,827	\$644,094,313	\$936,429,624						

PIONEER CONFERENCE VALUATIONS



COST PER PUPIL BY AVERAGE DAILY MEMBERSHIP (ADM)

***Please Note:** The 2017-2018 cost per pupil by average daily membership and the state average is not available at this time.

Please feel free to contact me with any questions that you might have regarding the 2017-2018 Annual Report.

Mike Meyerle Superintendent